

### **CRISIL Research Web conference on** Agriculture: Profitability under a cloud

### **Speakers**:

### **Dipti Deshpande**

**Senior Economist – CRISIL Research** 

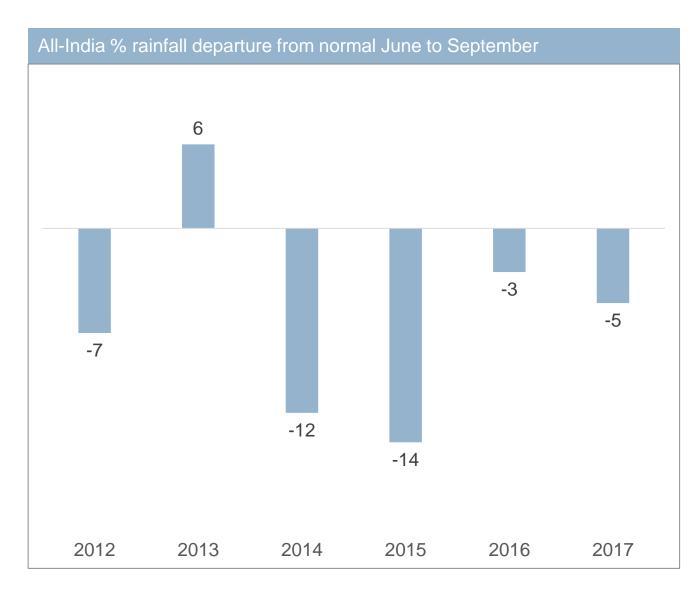
### **Geoffrey Dcunha**

Associate Director – CRISIL Research



## Rain god smiles for the second straight year

But uneven-ness a splotch on an otherwise good story



Source: Indian Meteorological Department (IMD), CRISIL

#### States (Rainfall % departure from normal) 20' Uttar Pradesh -2 Haryana -2 Punjab Madhya Pradesh Odisha Bihar Karnataka West Bengal Uttarakhand Maharashtra n Rajasthan 9 Andhra Pradesh 18 Gujarat 20 Tamil Nadu 33

Deficiency ~20 or more

Deficiency between 10 to 20%

#### Research

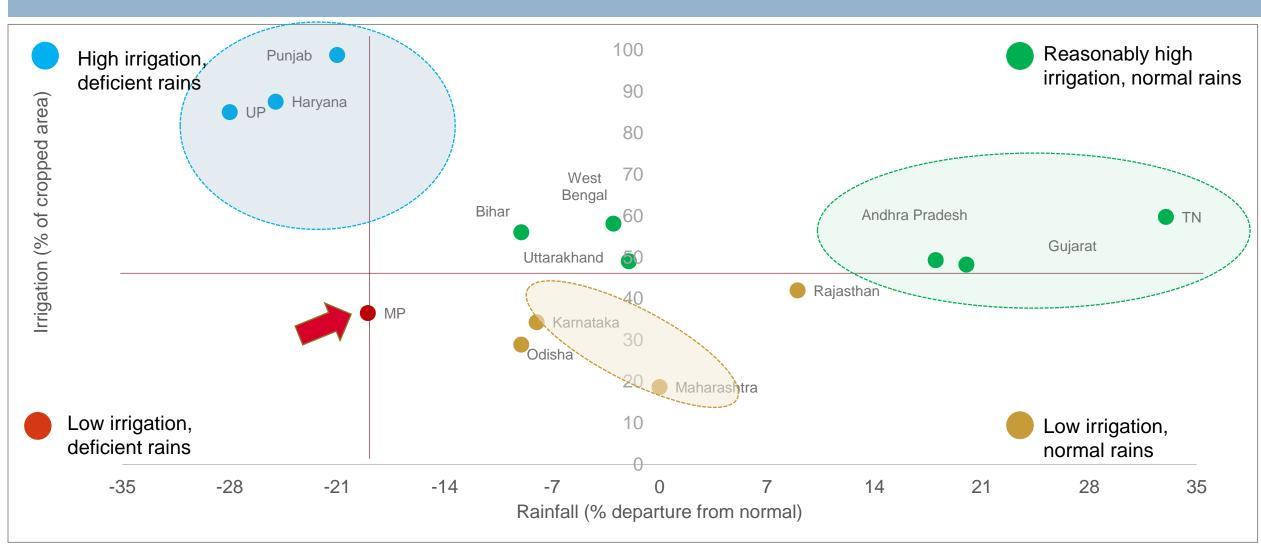
7	2016
3	-14
5	-27
1	-28
9	18
	-11
}	-4
}	-14
5	0
2	-10
	16
	28
3	10
)	-20
3	-21

Deficiency less than 10%



# Where it didn't rain, irrigation came to the rescue





Note: Rains are said to be deficient if Rainfall departure below normal is of more than ~20% or more, Irrigation levels benchmarked with All-India irrigation of ~50% of cropped area

Source: MD, Ministry of Agriculture, CRISIL



## **Deficient Rainfall Impact Parameter (DRIP)**

### **GENERAL PRINCIPLE**

Impact on agriculture = f (vulnerability, shock)

### COMPUTATION

For a particular crop in a particular state:

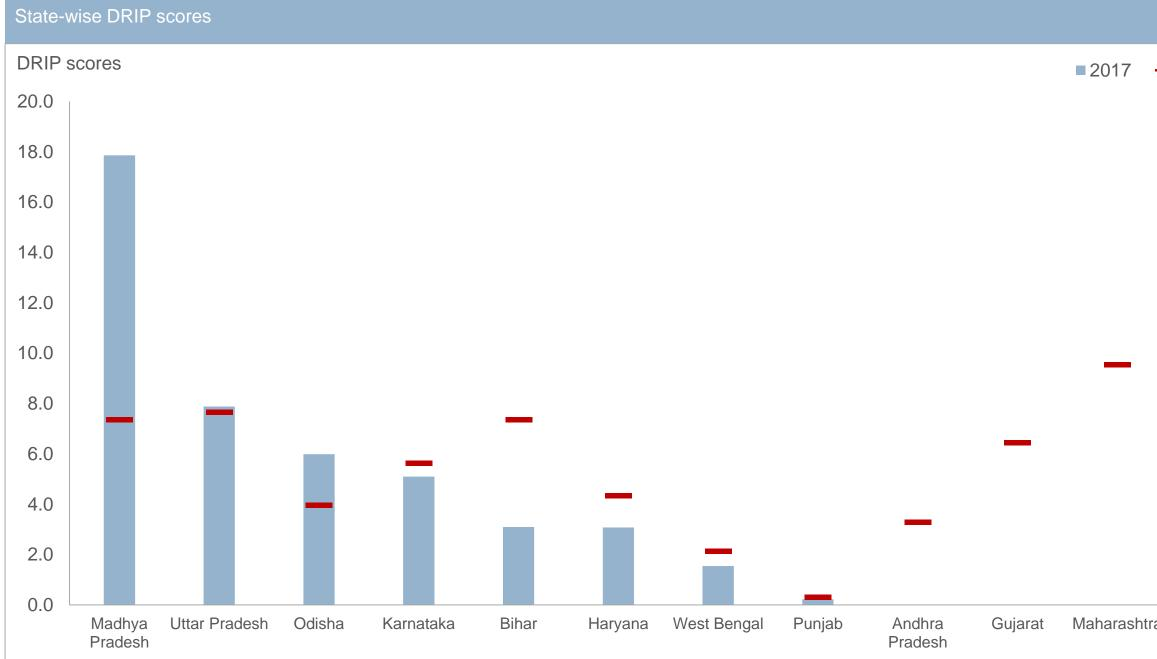
Vulnerability is represented by % of area un-irrigated

**Shock** is represented by % of rainfall deficiency

© 2017 CRISIL Ltd. All rights reserved.



### State-wise DRIP scores show stress in MP



#### Research

#### - Average (2013-2016)



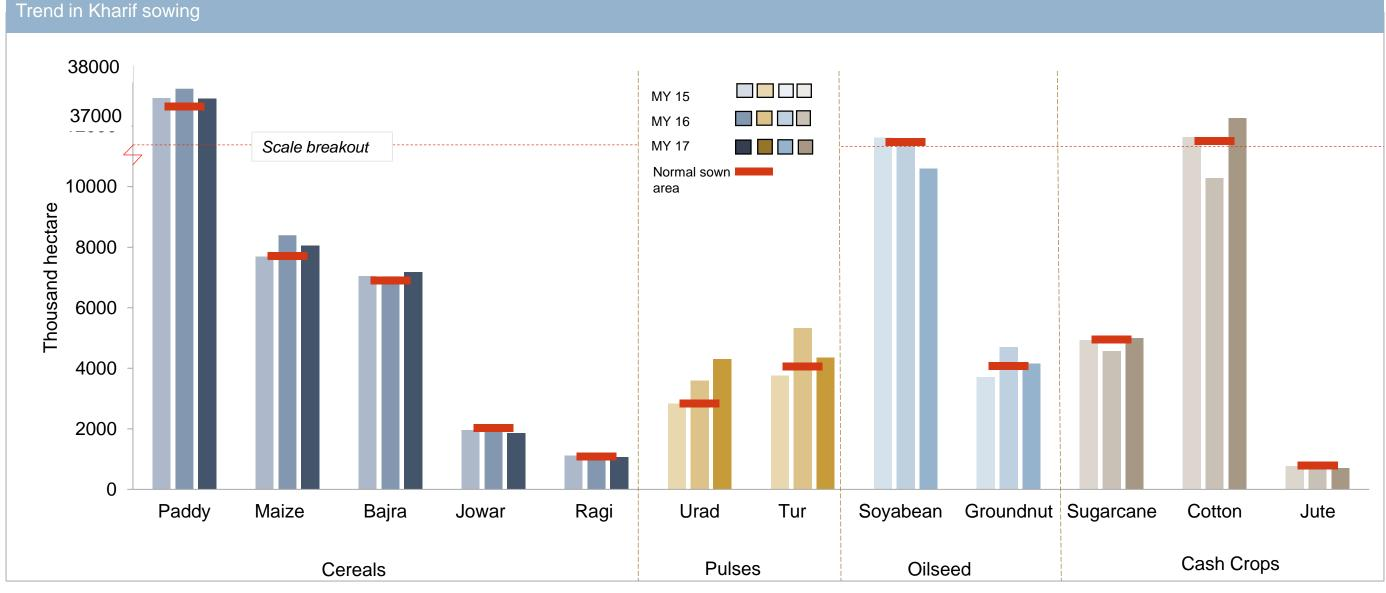
## **Crop-wise DRIP scores show stress in soybean**





## Kharif sowing lower on-year, but on track as per trend

Total kharif sowing lower by 0.5% on-year; oilseeds see the steepest dip followed by pulses

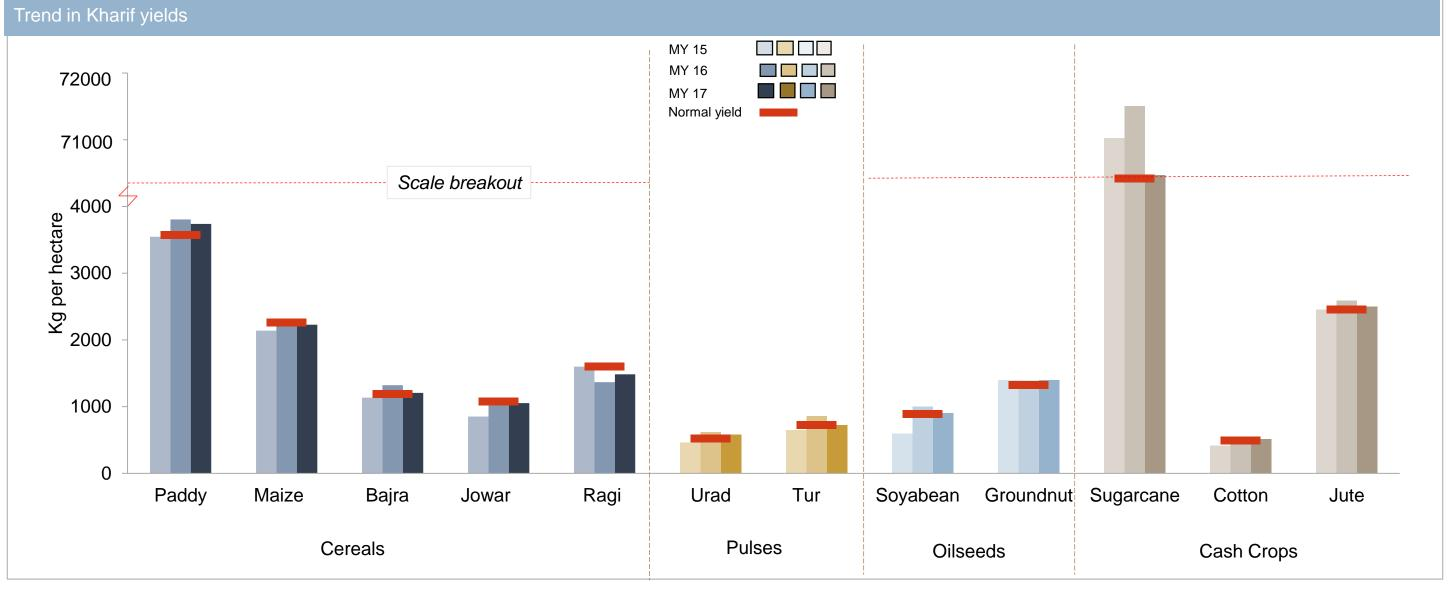


Note: Data is as of September 29, 2017, Normal sown area average : 2011-12 to 2015-16, MY stands for crop marketing year

Source: Directorate of Economics and Statistics (DES), CRISIL



## Kharif yields to be lower on-year but comparable to normal levels



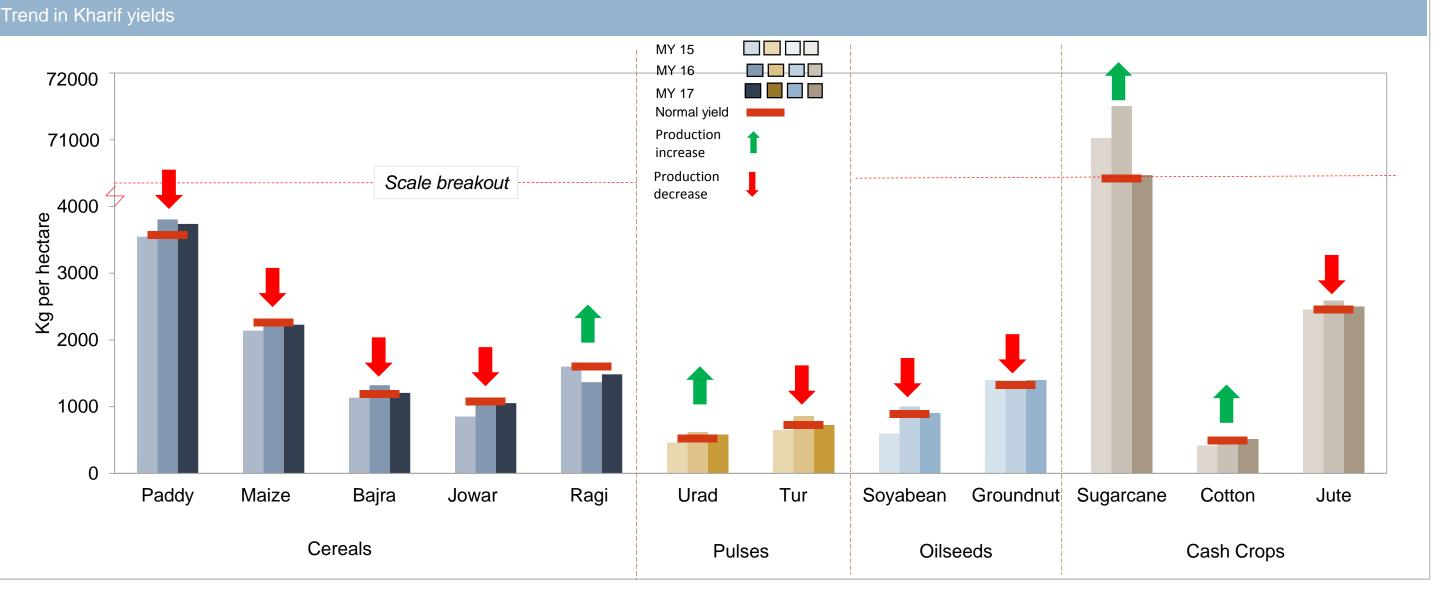
Note: MY stands for crop marketing year; Normal yield: 2011-12 to 2015-16; yields for year 2017 are projected

Source: Directorate of Economics and Statistics (DES), CRISIL

Yields for Rabi crops like wheat, rapeseed and mustard and gram, however, improved on-year as well as compared to normal



## Kharif yields to be lower on-year but comparable to normal levels



Note: MY stands for crop marketing year; Normal yield: 2011-12 to 2015-16; yields for year 2017 are projected

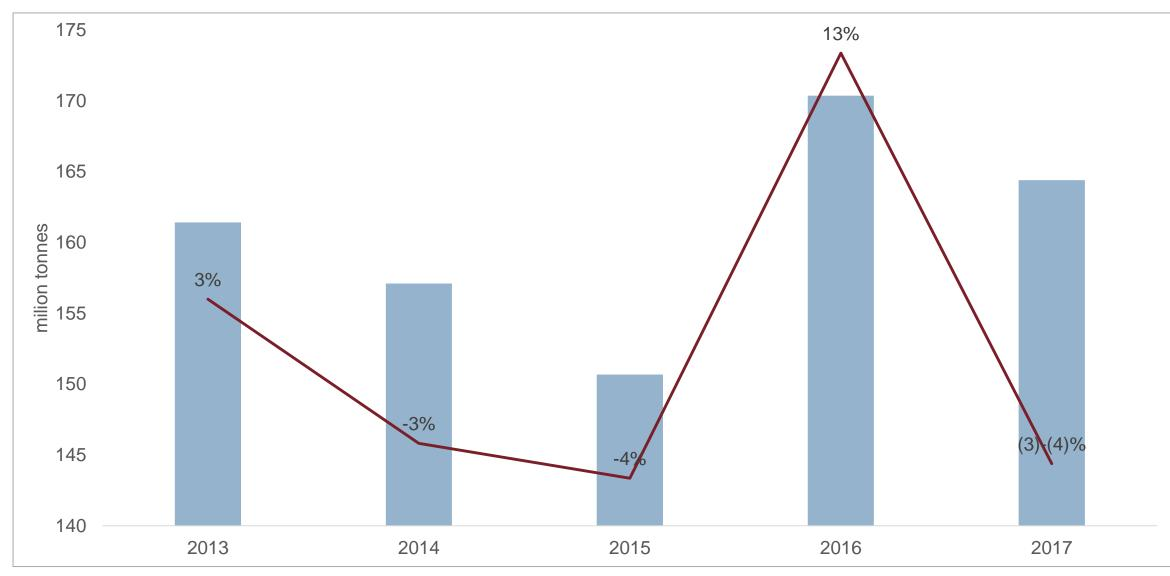
Source: Directorate of Economics and Statistics (DES), CRISIL

Yields for Rabi crops like wheat, rapeseed and mustard and gram, however, improved on-year as well as compared to normal



## Kharif production to fall by 3-4% in 2017

This follows a higher rabi output which is 9% higher on year and similar to the peak of 2013-14



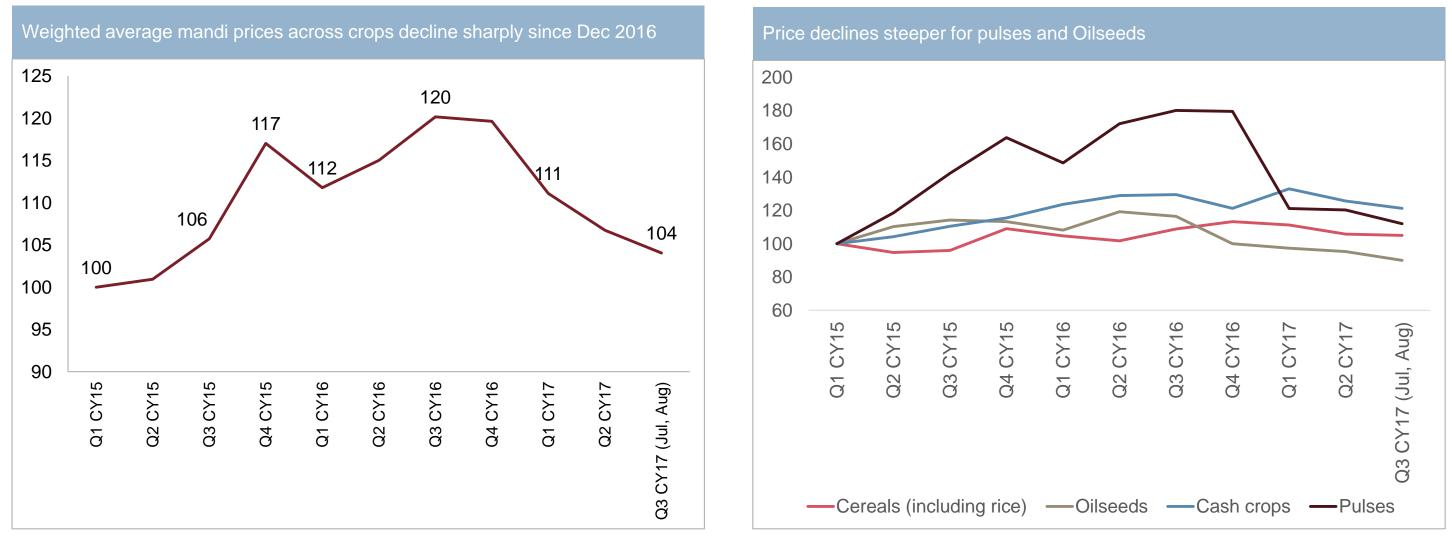
Source: Directorate of Economics and Statistics (DES), CRISIL

### Research

14% 12% 10% 8% 6% 4% 2% 0% -2% -4% -6%



# Mandi prices fall sharply in 2017



Note: Cereals include Bajra, Jowar, Ragi, Maize, Wheat, Rice; Oilseeds include Groundnut, Soybean and Mustard, Cash crops include Jute and Cotton; Pulses include Tur, Urad and Gram

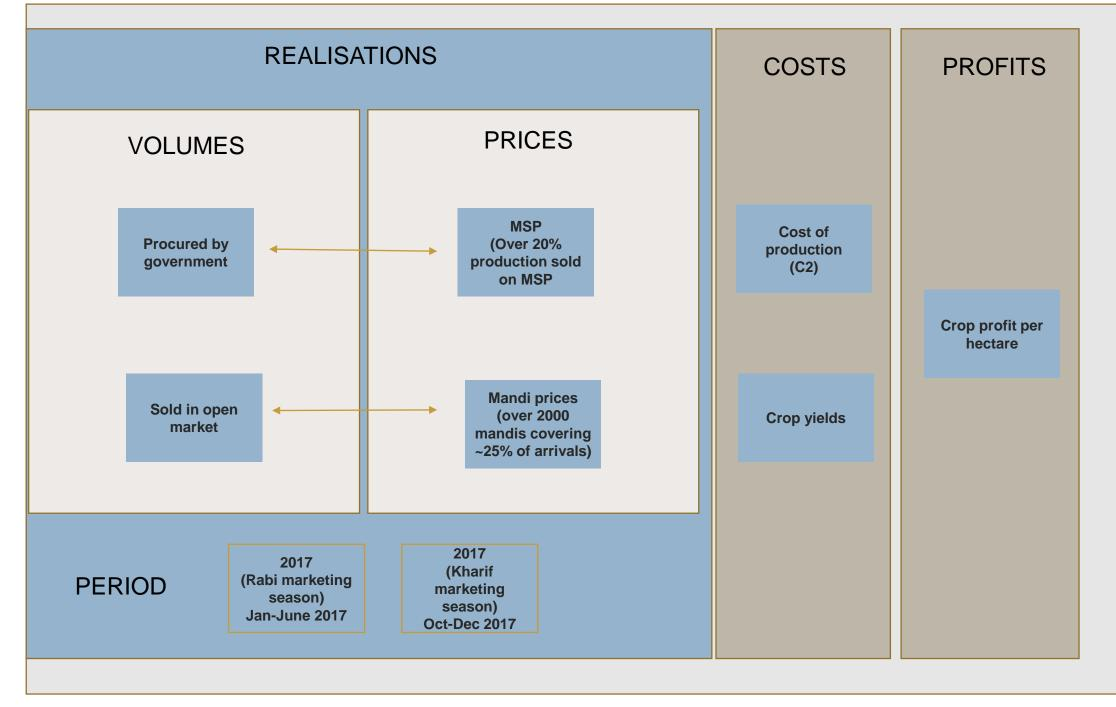
Source: Agmarknet

Over 65% of the production is estimated to be sold in mandis

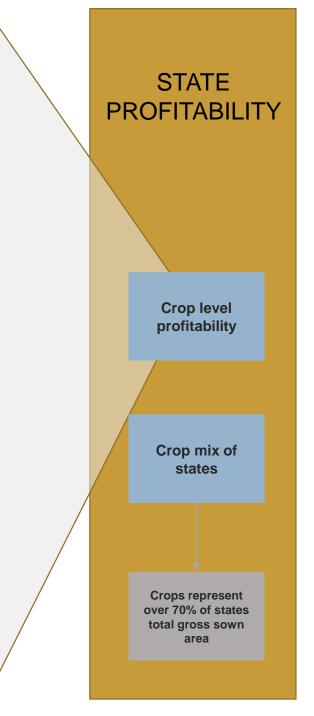
The above is based on prices at over 2000 mandis across 24 states which represents ~25% of output sold in mandis



### Factors influencing state and crop profitability



### Research

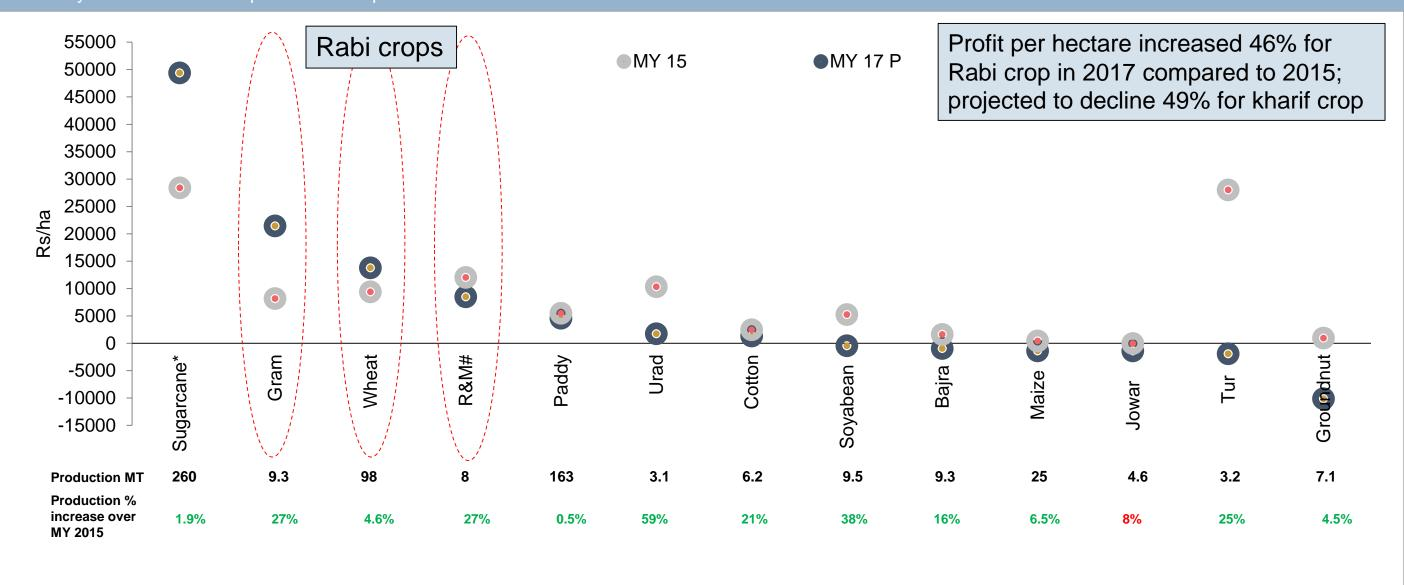


© 2017 CRISIL Ltd. All rights reserved.



# Profit per hectare to decline ~25% for crop marketing year 2017

Profitability trend across 13 crops – 2017 compared with 2015



Note: \*: States considered for sugarcane analysis are Uttar Pradesh, Maharashtra, Karnataka #: R&M Rapeseed and Mustard

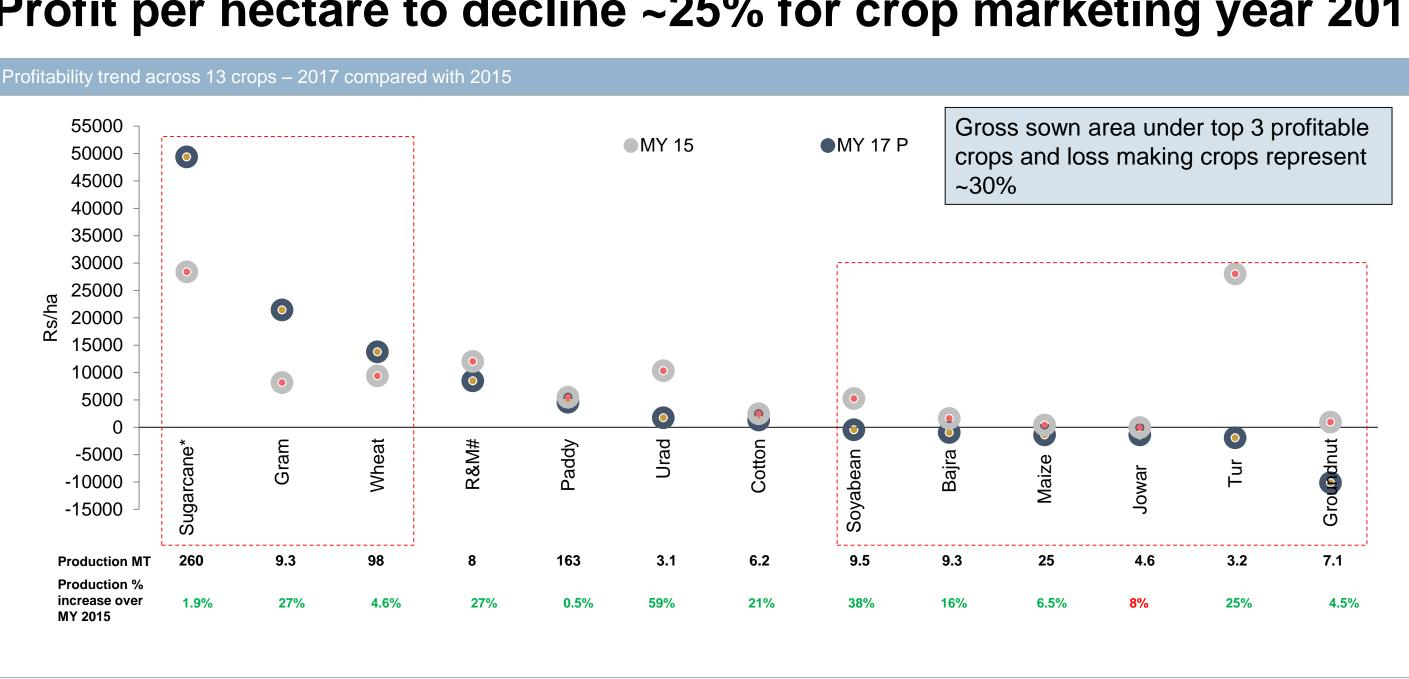
1) Cotton and Sugarcane are as per their respective season 2) MY denotes Marketing year 3) Profitability analysis includes crops of Rabi crop year 2016-17 and Kharif crop year 17-18

Source: CRISIL, DES





# **Profit per hectare to decline ~25% for crop marketing year 2017**



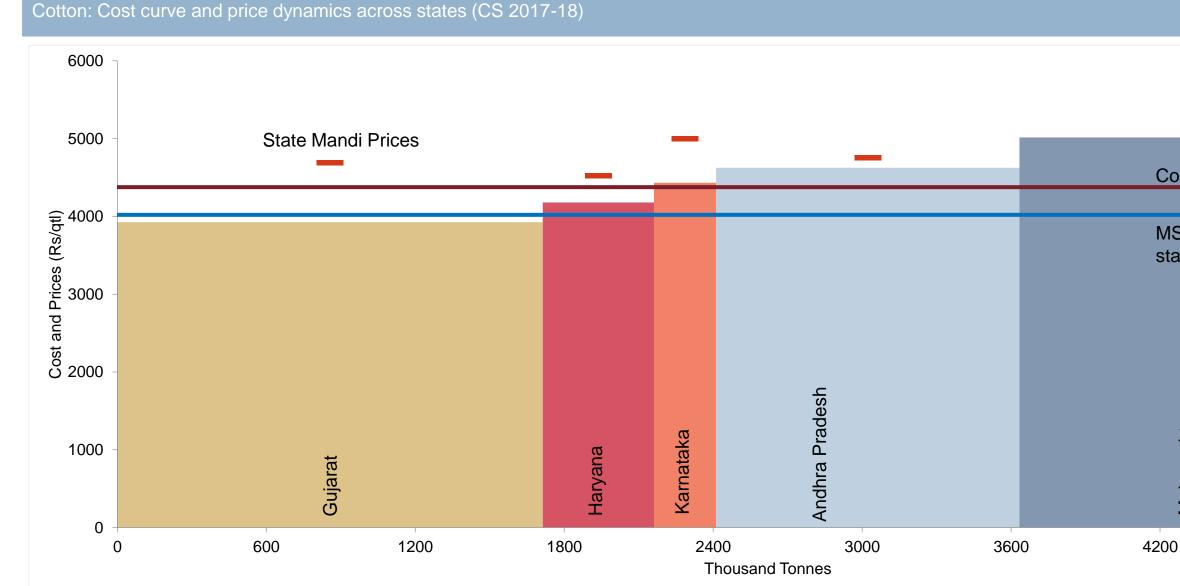
Note: \*: States considered for sugarcane analysis are Uttar Pradesh, Maharashtra, Karnataka #: R&M Rapeseed and Mustard

1) Cotton and Sugarcane are as per their respective season 2) MY denotes Marketing year 3) Profitability analysis includes crops of Rabi crop year 2016-17 and Kharif crop year 17-18

Source: CRISIL, DES

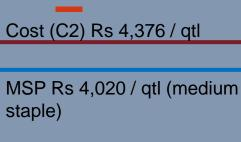


## Crop profitability dynamics differ across states



Source: Ministry of Agriculture, CACP, Agmarknet

### Research



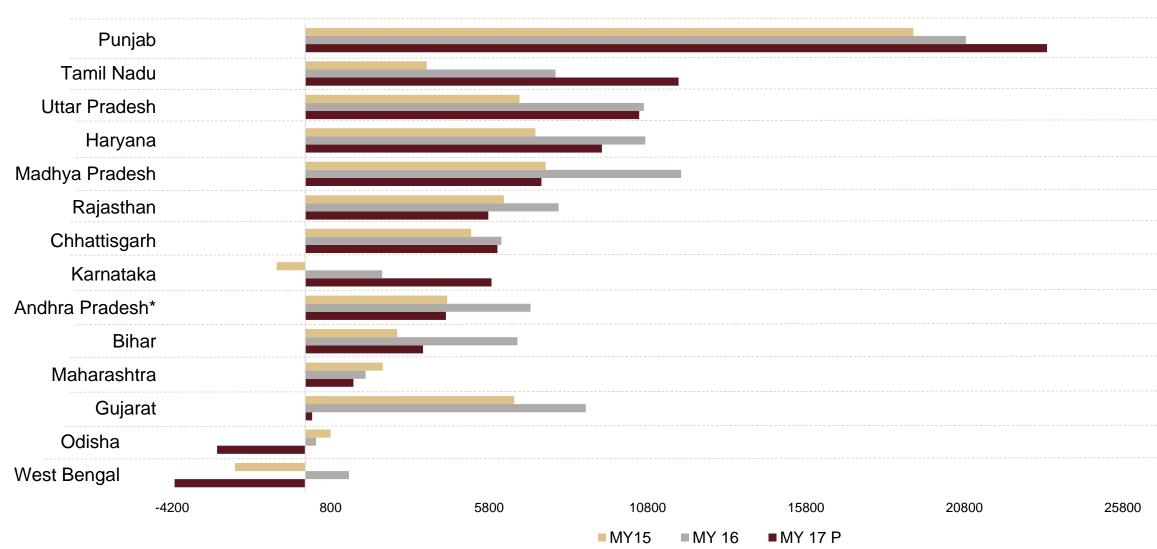


4800



# 9 out of 14 states covering ~70% of sown area show dip in profits

#### Profit per hectare

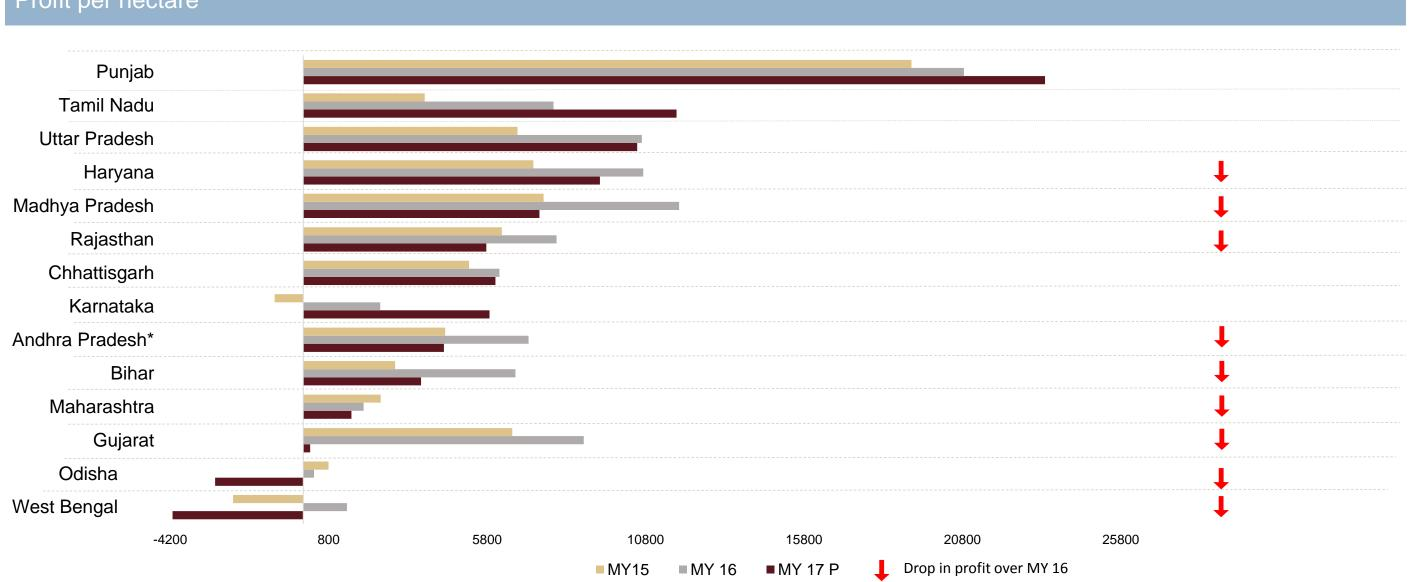


Note: \* includes Andhra Pradesh and Telangana Source: CRISIL



# 9 out of 14 states covering ~70% of sown area show dip in profits

#### Profit per hectare



Note: \* includes Andhra Pradesh and Telangana Source: CRISIL



### Key takeaways

- Healthy production expected for crop marketing year 2017
- Last years bumper production has led mandi prices to drop sharply
- Profit per hectare across crops to decline by ~25% on-year in 2017
- 9 out of 14 states to show a dip in profit per hectare

#### Research

© 2017 CRISIL Ltd. All rights reserved.



### Panel discussion:

Moderated by – Hetal Gandhi, Director, CRISIL Research



Michael Andrade Advisor Pioneering Ventures



**D K Joshi** Chief Economist CRISIL



### Thank you



### For more details on CRISIL Agri Report 2017

Tanvi Pawaskar Manager T: +91 86522 89996 Tanvi.pawaskar@crisil.com







#### About CRISIL Limited

CRISIL is an agile and innovative, global analytics company driven by its mission of making markets function better. We are India's foremost provider of ratings, data, research, analytics and solutions. A strong track record of growth, culture of innovation and global footprint sets us apart. We have delivered independent opinions, actionable insights, and efficient solutions to over 100,000 customers.

We are majority owned by S&P Global Inc., a leading provider of transparent and independent ratings, benchmarks, analytics and data to the capital and commodity markets worldwide.

#### About CRISIL Research

CRISIL Research is India's largest independent integrated research house. We provide insights, opinion and analysis on the Indian economy, industry, capital markets and companies. We also conduct training programs to financial sector professionals on a wide array of technical issues. We are India's most credible provider of economy and industry research. Our industry research covers 86 sectors and is known for its rich insights and perspectives. Our analysis is supported by inputs from our large network sources, including industry experts, industry associations and trade channels. We play a key role in India's fixed income markets. We are the largest provider of valuation of fixed income securities to the mutual fund, insurance and banking industries in the country. We are also the sole provider of debt and hybrid indices to India's mutual fund and life insurance industries. We pioneered independent equity research house. Our defining trait is the ability to convert information and data into expert judgments and forecasts with complete objectivity. We leverage our deep understanding of the macro-economy and our extensive sector coverage to provide unique insights on micro-macro and cross-sectoral linkages. Our talent pool comprises economists, sector experts, company analysts and information management specialists.

#### **CRISIL** Privacy Notice

CRISIL respects your privacy. We use your contact information, such as your name, address, and email id, to fulfil your request and service your account and to provide you with additional information from CRISIL and other parts of S&P Global Inc. and its subsidiaries (collectively, the "Company) you may find of interest.

For further information, or to let us know your preferences with respect to receiving marketing materials, please visit http://www.crisil.com/privacy. You can view the Company's Customer Privacy at https://www.spglobal.com/privacy.

Last updated: April 2016

#### Disclaimer

CRISIL Research, a division of CRISIL Limited (CRISIL) has taken due care and caution in preparing this Report based on the information obtained by CRISIL from sources which it considers reliable (Data). However, CRISIL does not guarantee the accuracy, adequacy or completeness of the Data / Report and is not responsible for any errors or omissions or for the results obtained from the use of Data / Report. This Report is not a recommendation to invest / disinvest in any company covered in the Report. CRISIL especially states that it has no financial liability whatsoever to the subscribers/ users/ transmitters/ distributors of this Report. CRISIL Research operates independently of, and does not have access to information obtained by CRISIL's Ratings Division / CRISIL Risk and Infrastructure Solutions Limited (CRIS), which may, in their regular operations, obtain information of a confidential nature. The views expressed in this Report are that of CRISIL Research and not of CRISIL's Ratings Division / CRISIL Research and not of CRISIL's Ratings Division / CRISIL Research and not of CRISIL's Ratings Division / CRISIL Research and not of CRISIL's Ratings Division / CRISIL Research and not of CRISIL's Ratings Division / CRISIL Research and not of CRISIL's Ratings Division / CRISIL Research and not of CRISIL's Ratings Division / CRISIL Research and not of CRISIL's Ratings Division / CRISIL Research and not of CRISIL's Ratings Division / CRISIL Research and not of CRISIL's Ratings Division / CRISIL Research and not of CRISIL's Ratings Division / CRISIL Research and not of CRISIL's Ratings Division / CRISIL Research and not of CRISIL's Ratings Division / CRISIL Research and not of CRISIL's Ratings Division / CRISIL Research and not of CRISIL's Ratings Division / CRISIL Research and not of CRISIL's Ratings Division / CRISIL Research and not of CRISIL's Ratings Division / CRISIL Research and not of CRISIL's Ratings Division / CRISIL Research and not of CRISIL's Ratings Division / CRISIL Research and not of CRISIL's Ratings

